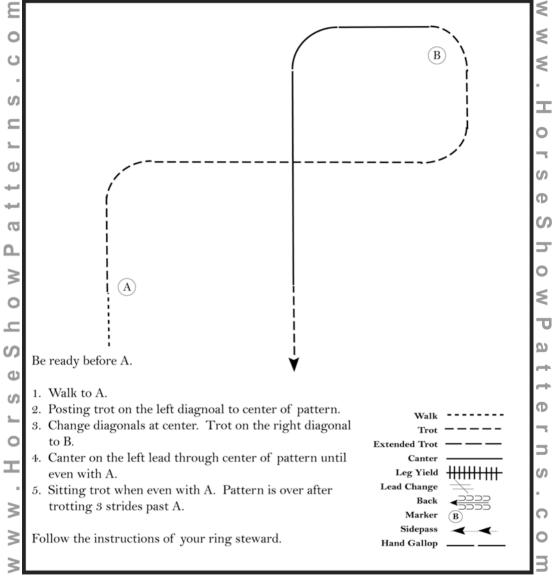
Hunt Seat Equitation (Novice Amateur)

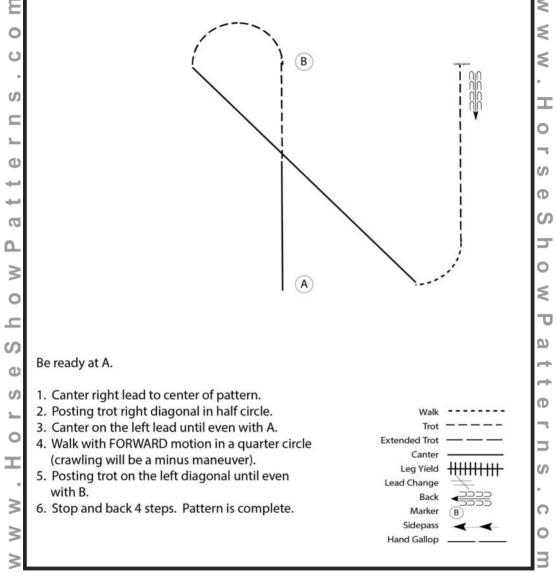
Show Date: 04-27/28-2024



[HSE/1-66]

Hunt Seat Equitation (Amateur All Paint Registries)

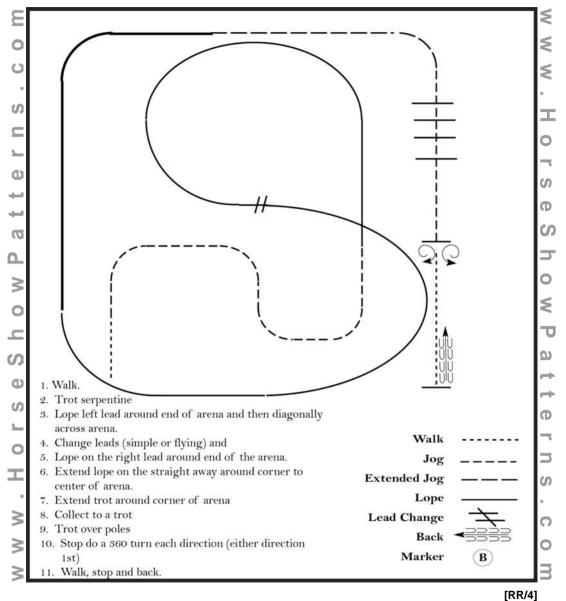
Show Date: 04-27/28-2024



[HSE/2-114]

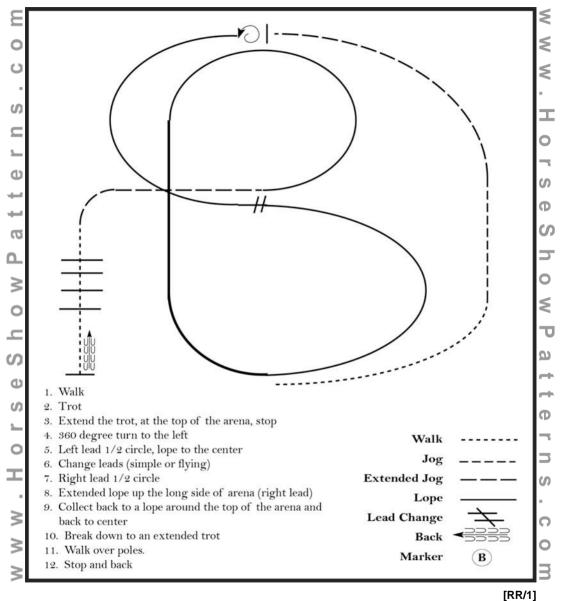
Ranch Riding (Novice Amateur)

Show Date: 04-27/28-2024



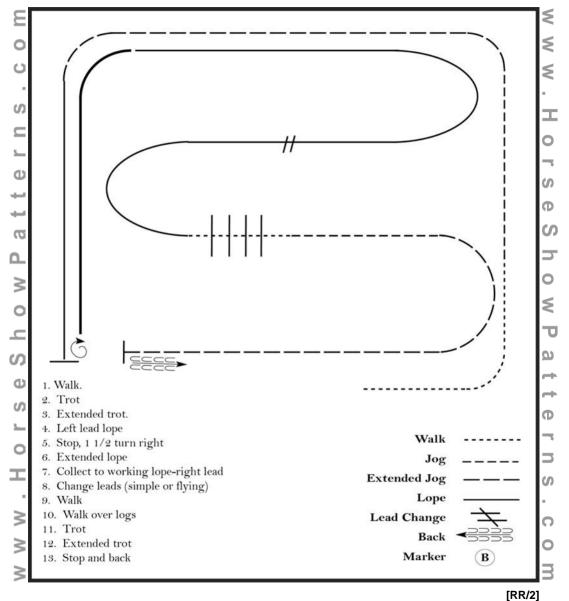
Ranch Riding (Amateur All Paint Registries)

Show Date: 04-27/28-2024



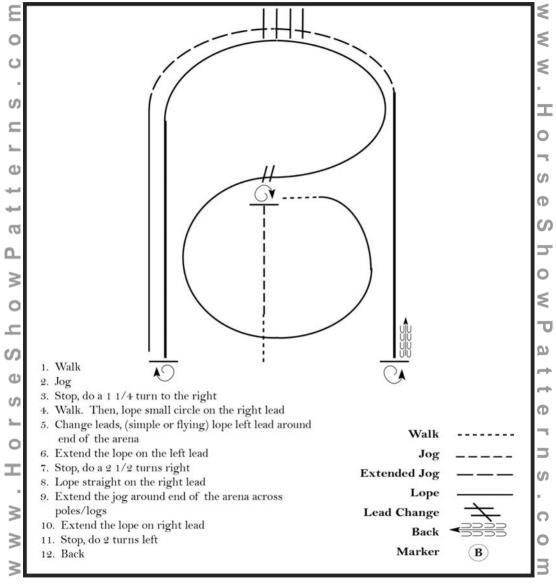
Ranch Riding (All Paint Registries)

Show Date: 04-27/28-2024



Ranch Riding (Rasseoffen & Cash)

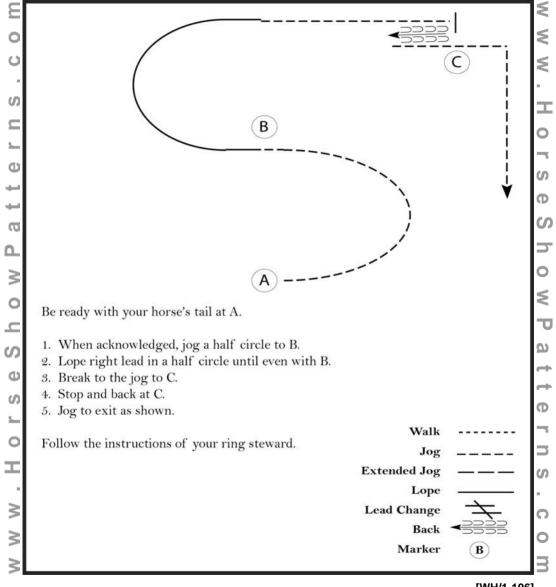
Show Date: 04-27/28-2024



[RR/6]

Western Horsemanship (Novice Amateur All Ages)

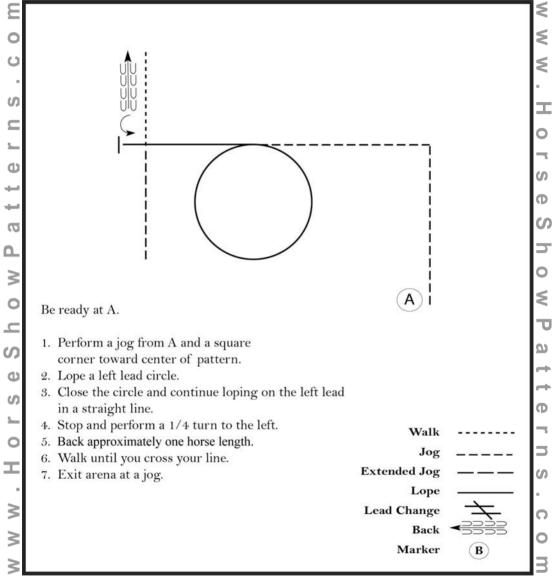
Show Date: 04-27/28-2024



[WH/1-106]

Western Horsemanship (Amateur All Paint Registries)

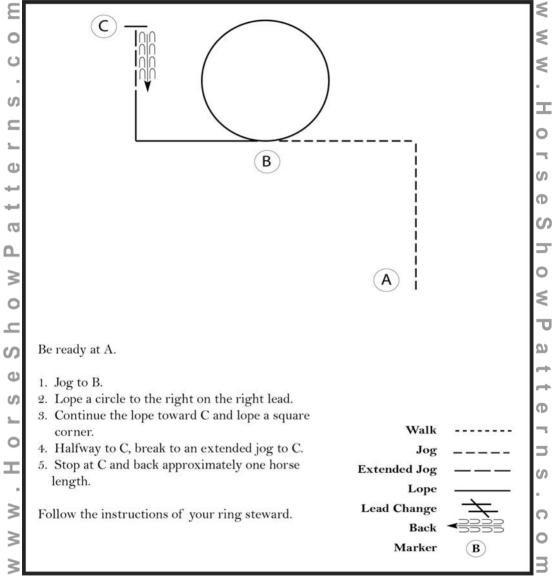
Show Date: 04-27/28-2024



[WH/1-104]

Western Horsemanship (Rasseoffen)


Show Date: 04-27/28-2024



[WH/2-103]

Western Horsemanship (Rasseoffen Walk Trot)

Show Date: 04-27/28-2024



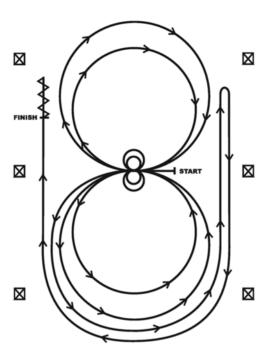
[WH/WT-88]

Reining (Green All Paint Registries and Novice Amateur)

Show Date: 04-27/28-2024

REINING PATTERN A

Approved only for Level I Youth & Amateur, Youth I3 & Under



Horses may walk or jog to the center of the arena. Horses must walk or stop prior to starting the pattern. Beginning at the center of the arena facing the left wall or fence.

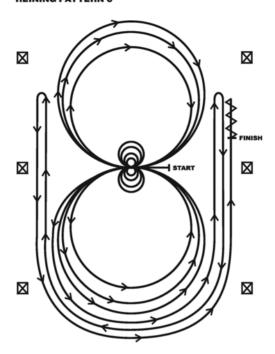
- Beginning on the left lead, complete two circles to the left. Stop at the center of the arena. Hesitate.
- 2. Complete two spins to the left. Hesitate.
- Beginning on the right lead complete two circles to the right. Stop at the center of the arena. Hesitate.
- 4. Complete two spins to the right. Hesitate.
- Beginning on the left lead, go around the end of the arena, run down the right side of the arena past center marker, stop and roll back right.
- Continue around the end of the arena to run down the left side of the arena past the center marker. Stop. Back up. Hesitate to demonstrate completion of the pattern. See the Judges' Guide for a summary of other allowances made in the Handbook.

[R/AQHAP-A]

Reining (Amateur All Paint Registries)

Show Date: 04-27/28-2024

REINING PATTERN 6



Horses may walk or jog to the center of arena. Horses must walk or stop prior to starting pattern. Beginning at the center of the arena facing the left wall or fence.

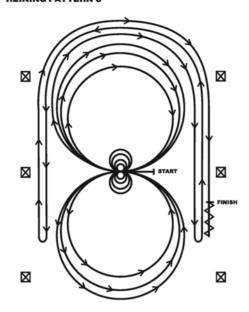
- I. Complete four spins to the right. Hesitate.
- 2. Complete four spins to the left. Hesitate.
- Beginning on the left lead, complete three circles to the left: the first two circles large and fast; the third circle small and slow. Change leads at the center of the arena.
- Complete three circles to the right: the first two circles large and fast; the third circle small and slow. Change leads at the center of the arena.
- 5. Begin a large circle to the left but do not close this circle. Run up the right side of the arena past the center marker and do a right rollback at least twenty feet (six meters) from the wall or fence—no hesitation.
- Continue back around previous circle but do not close this circle. Run up the left side of the arena past the center marker and do a left rollback at least twenty feet (six meters) from the wall or fence—no hesitation.
- 7. Continue back around previous circle but do not close this circle. Run up the right side of the arena past the center marker and do a sliding stop at least twenty feet (six meters) from the wall or fence. Back up at least ten feet (three meters). Hesitate to demonstrate the completion of the pattern.

[R/AQHAP-6]

Reining (All Ages All Paint Registries)

Show Date: 04-27/28-2024

REINING PATTERN 8



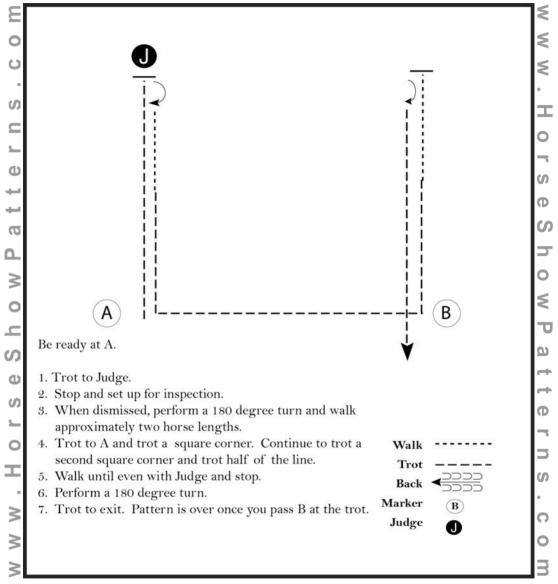
Horses may walk or jog to the center of arena. Horses must walk or stop prior to starting pattern. Beginning at the center of arena facing the left wall or fence.

- I. Complete four spins to the left. Hesitate.
- 2. Complete four spins to the right. Hesitate.
- Beginning on the right lead, complete three circles to the right: the first circle large and fast; the second circle small and slow; the third circle large and fast. Change leads at the center of the arena.
- 4. Complete three circles to the left: the first circle large and fast; the second circle small and slow; the third circle large and fast. Change leads at the center of the arena.
- 5. Begin a large circle to the right but do not close this circle. Run straight down the right side of the arena past the center marker and do a left rollback at least twenty feet (six meters) from the wall or fence—no hesitation.
- Continue back around the previous circle but do not close this circle. Run down the left side of the arena past the center maker and do a right rollback at least twenty feet (six meters) from the wall or fence—no hesitation.
- 7. Continue back around the previous circle but do not close this circle. Run down the right side of the arena past the center marker and do a sliding stop at least twenty feet (six meters) from the wall or fence. Back up at least ten feet (three meters). Hesitate to demonstrate completion of the pattern.

[R/AQHAP-8]

Showmanship (Rasseoffen)

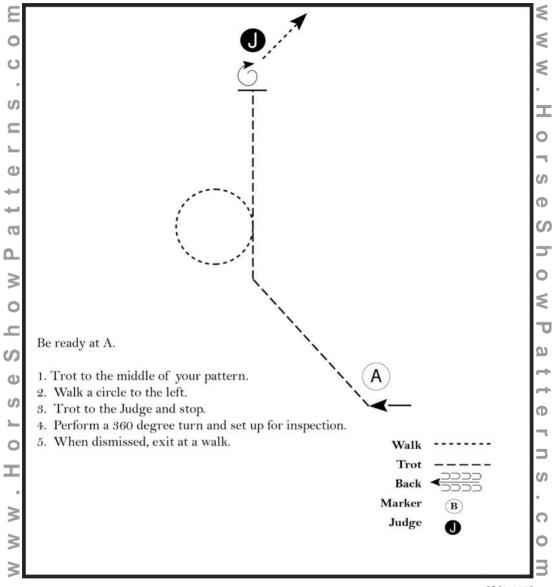
Show Date: 04-27/28-2024



[S/1-109]

Showmanship (Novice Amateur)

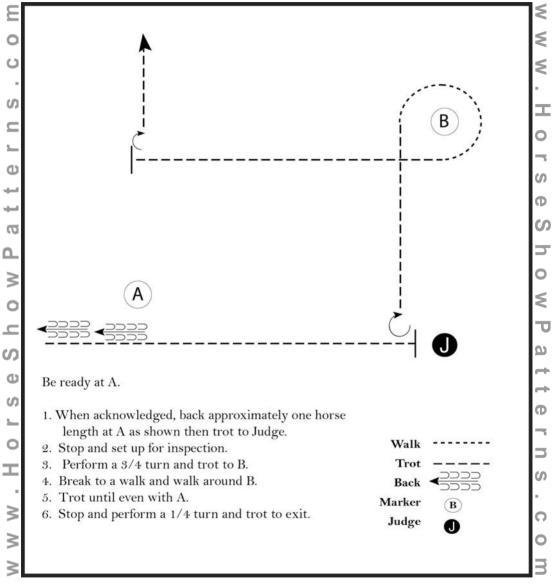
Show Date: 04-27/28-2024



[S/1-107]

Showmanship (Amateuer All Paint Registries)

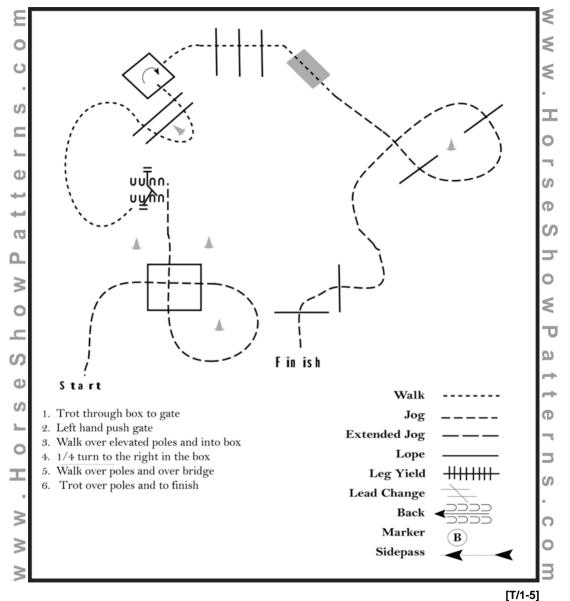
Show Date: 04-27/28-2024



[S/2-110]

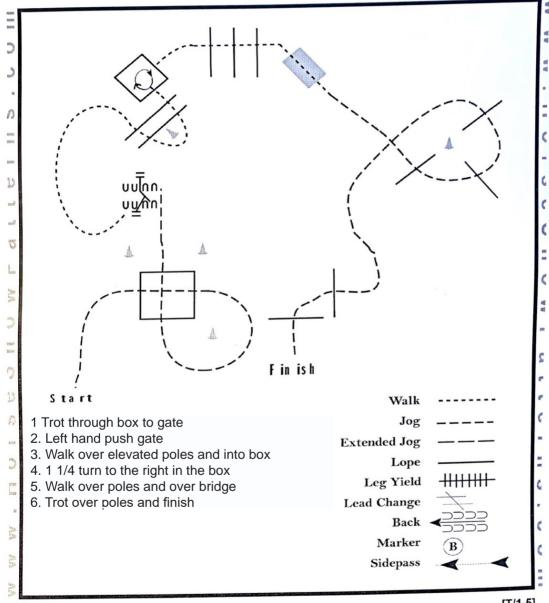
Trail (Yearling & 2-Yr-Old in Hand All Paint Registries)

Show Date: 04-27/28-2024



Trail (3-Year Old a.Older in Hand All Paint Reg. and Rasseoffen)

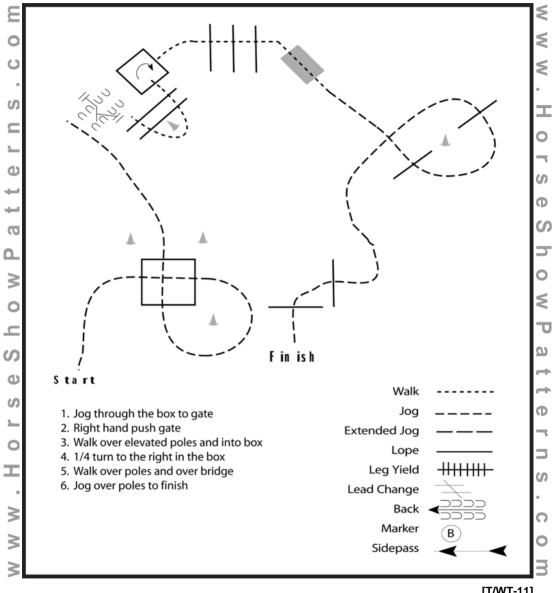
Show Date: 04-27/28-2024



[T/1-5]

Trail (Rasseoffen Walk Trot)

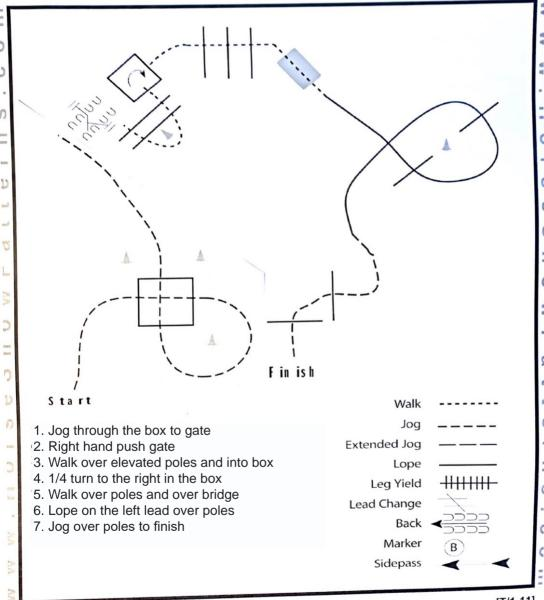
Show Date: 04-27/28-2024



[T/WT-11]

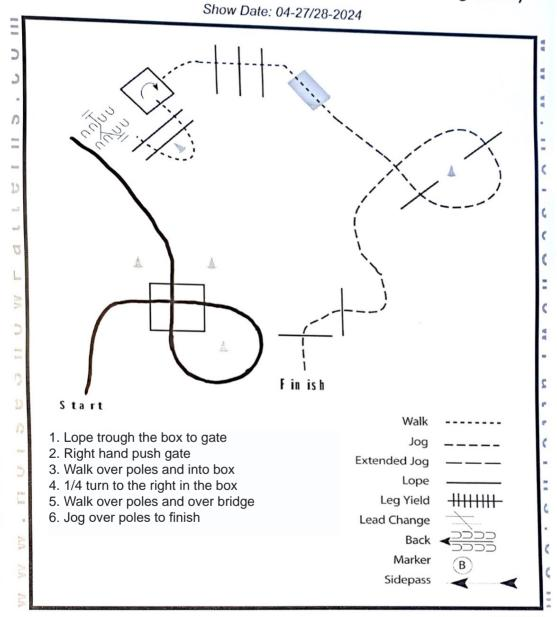
Trail (Rasseoffen)

Show Date: 04-27/28-2024



[T/1-11]

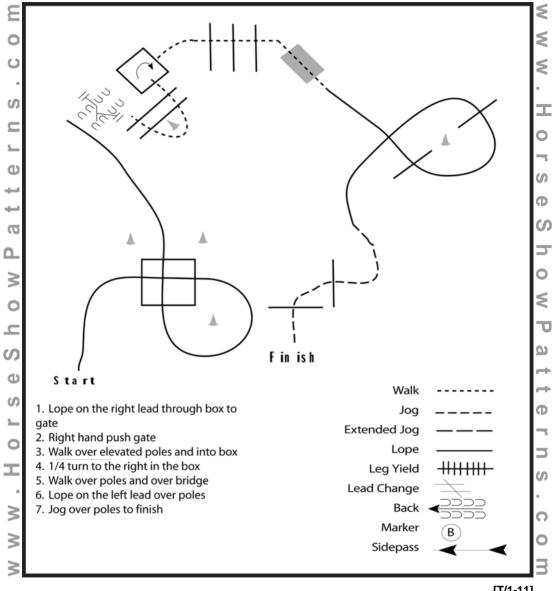
Trail (Nov. Amateur and Green All Ages All Paint Registries)



[T/WT-11]

Trail (Amateur All Paint Registries)

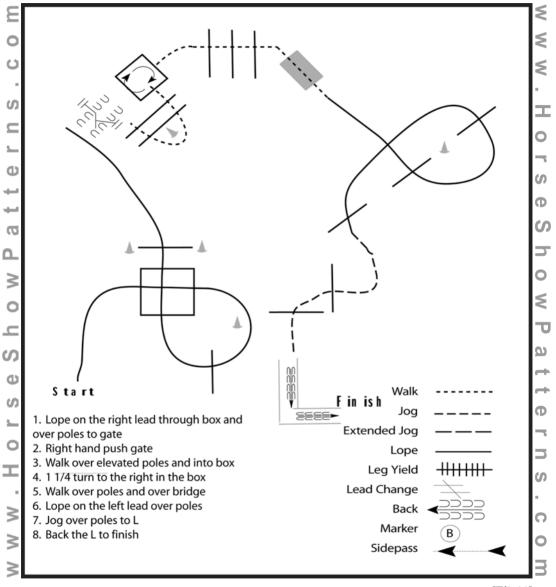
Show Date: 04-27/28-2024



[T/1-11]

Trail (All Ages All Paint Registries)

Show Date: 04-27/28-2024



[T/2-11]